

DESIGN OPTIONS FOR

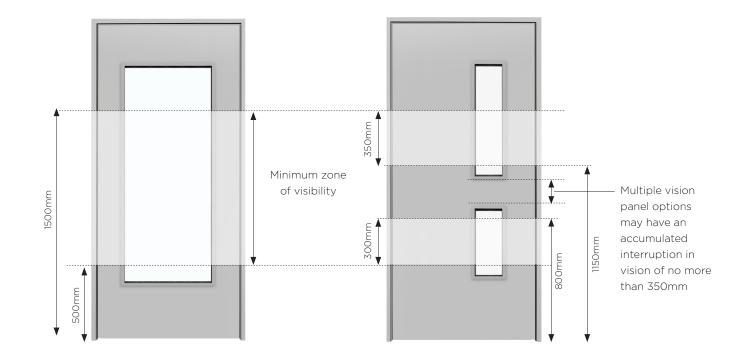
(T)

office 17

VISION PANELS MINIMUM ZONES OF VISIBILITY

Many fire doors within education, healthcare and commercial sectors will include at least one vision panel per door leaf. The position of each vision panel must fall within the guidelines highlighted below to ensure of inclusivity where all types of users can benefit from the vision panel. To ensure your fire doors are compliant with Building Regulations Part M: Mobility, we have provided a few diagrams to support correct design and specification criteria.

Please use these in conjunction with the latest building regulation codes to comply with compliance and relevant standards.







VISION PANEL OPTIONS

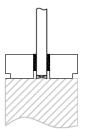
The vision panels shown are our most commonly used designs.

Alternative design options are available, subject to fire certification and minimum aperture margins.

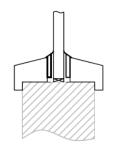
Glazed bead dimensions and seal arrangements will vary depending on fire and acoustic certification.



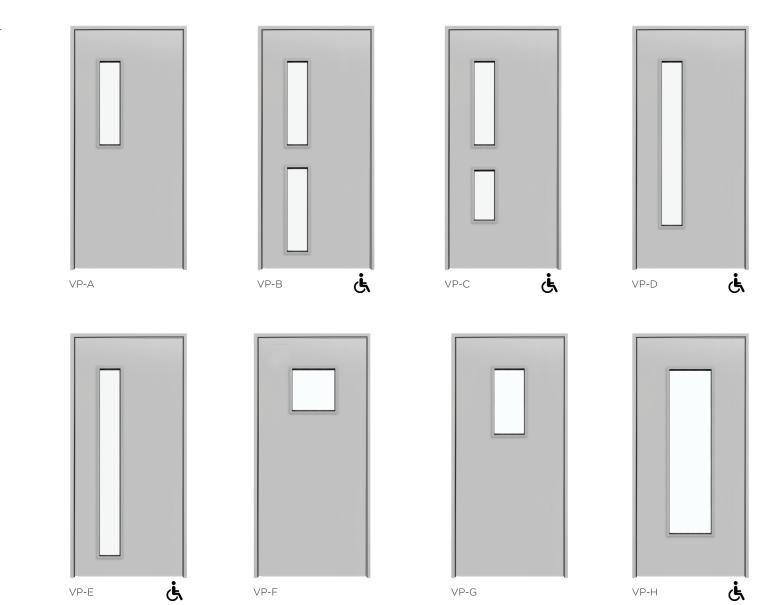
In compliant with BS 8300 for wheelchair accessibility



Flush - Hardwood



Bolection - Hardwood





Let's work on specifications together, find us on...



FREE SAMPLES

Request for door leaf samples & ironmongery sample board to see how well we can match your project requirements. Simply email sales@aspex.co.uk

GET IN TOUCH

www.aspex.co.uk | info@aspex.co.uk England office: 0116 278 3506 Scotland office: 01236 720061

aspex